NetEase

2Q24 Investor Presentation

Investor Relations August 22, 2024

SAFE HARBOR STATEMENT

This announcement contains statements of a forward-looking nature. These statements are made under the "safe harbor" provisions of the U.S. Private Securities Litigation Reform Act of 1995. You can identify these forward-looking statements by terminology such as "will," "expects," "anticipates," "future," "intends," "plans," "believes," "estimates" and similar expressions. In addition, statements that are not historical facts, including statements about NetEase's strategies and business plans, its expectations regarding the growth of its business and its revenue and the guotations from management in this announcement are or contain forward-looking statements. NetEase may also make forward-looking statements in its periodic reports to the U.S. Securities and Exchange Commission (the "SEC"), in announcements made on the website of The Stock Exchange of Hong Kong Limited (the "Hong Kong Stock Exchange"), in press releases and other written materials and in oral statements made by its officers, directors or employees to third parties. The accuracy of these statements may be impacted by a number of business risks and uncertainties that could cause actual results to differ materially from those projected or anticipated, including risks related to: the risk that the online games market will not continue to grow or that NetEase will not be able to maintain its position in that market in China or globally; risks associated with NetEase's business and operating strategies and its ability to implement such strategies; NetEase's ability to develop and manage its operations and business; competition for, among other things, capital, technology and skilled personnel; potential changes in government regulation that could adversely affect the industry and geographical markets in which NetEase operates; the risk that NetEase may not be able to continuously develop new and creative online services or that NetEase will not be able to set, or follow in a timely manner, trends in the market; risks related to economic uncertainty and capital market disruption; risks related to the expansion of NetEase's businesses and operations internationally; risks associated with cybersecurity threats or incidents; and the risk that fluctuations in the value of the Renminbi with respect to other currencies could adversely affect NetEase's business and financial results. Further information regarding these and other risks is included in NetEase's filings with the SEC and announcements on the website of the Hong Kong Stock Exchange. NetEase does not undertake any obligation to update this forward-looking information, except as required under applicable law.



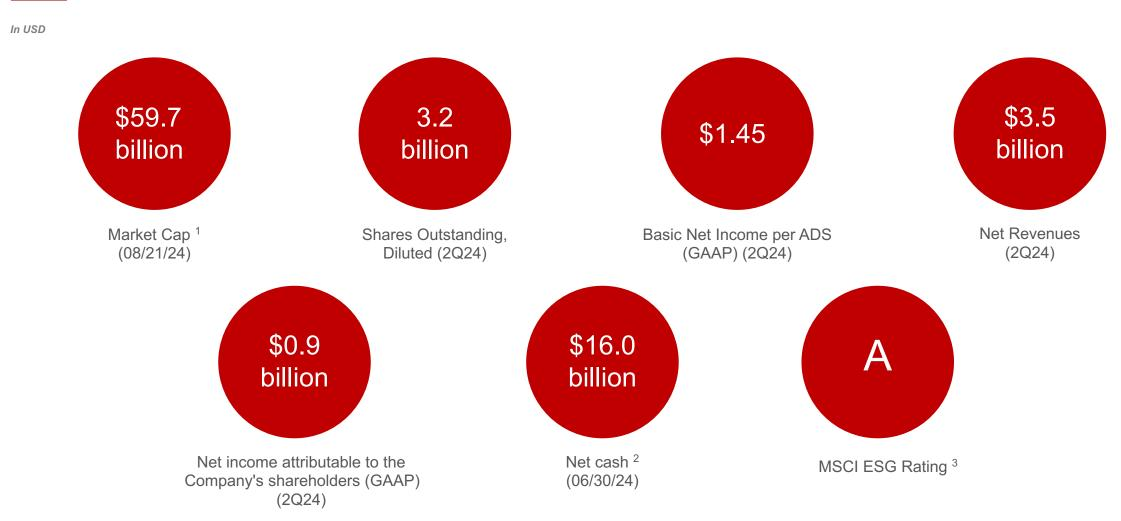
NetEase, Inc.

NetEase, Inc. (NASDAQ: NTES and HKEX: 9999, "NetEase") is a leading internet and game services provider centered around premium content. With extensive offerings across its expanding gaming ecosystem, the Company develops and operates some of the most popular and longest running mobile and PC games available in China and globally.

Powered by one of the largest in-house game R&D teams focused on mobile, PC and console, NetEase creates superior gaming experiences, inspires players, and passionately delivers value for its thriving community worldwide. By infusing play with culture, and education with technology, NetEase transforms gaming into a meaningful vehicle to build a more entertaining and enlightened world.

Beyond games, NetEase service offerings include its majority-controlled subsidiaries Youdao (NYSE: DAO), an intelligent learning company with industryleading technology, and Cloud Music (HKEX: 9899), a well-known online music platform featuring a vibrant content community, as well as Yanxuan, NetEase's private label consumer lifestyle brand. For more information, please visit: http://ir.netease.com/.

MARKET SNAPSHOT



Notes:

1 Market Cap is calculated using the closing price on NASDAQ; Our market cap is HK\$495.5 billion based on the closing price on the Hong Kong Stock Exchange

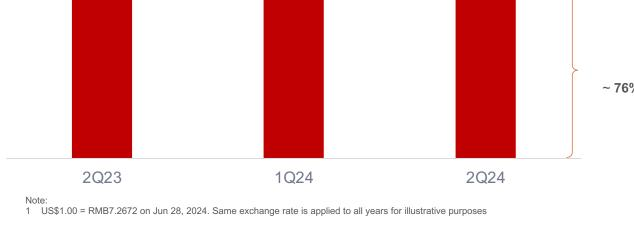
2 Net cash refers to total cash and cash equivalents, current and non-current time deposits and restricted cash, as well as short-term investments balance, minus short-term and long-term loans

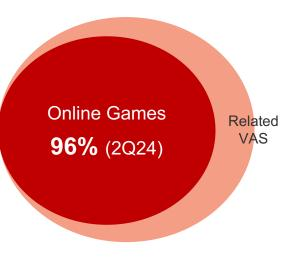
3 The result is based on the latest update in October 2023

GAMES AND RELATED VALUE-ADDED SERVICES

USD million¹

Games and Related Value-added Services **Net Revenues and Gross Margin** Online Games Related VAS Gross Margin 70.0% 69.5% 67.4% 2,953 2,760 2,587 ~ 24%: PC & console games ~ 76%: mobile games






ONLINE GAMES

PC & CONSOLE GAMES



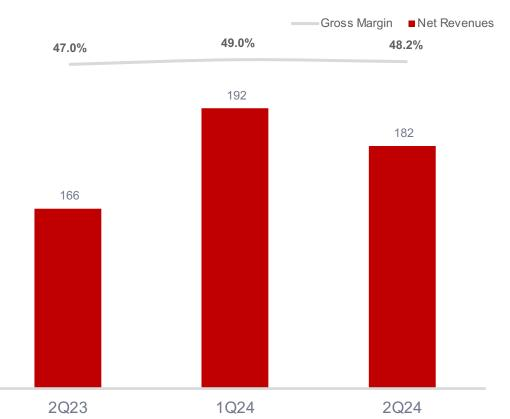
MOBILE GAMES



- Launched popular new titles, further enhancing our appeal in diversified genres. Lost Light mobile game, a multiplayer tactical shooter game, topped the iOS download charts in China following its June launch. Once Human, a multiplayer open-world survival game, attained over 230,000 peak concurrent users on Steam soon after its launch, ranking among the top 5 most-played games in the world. Naraka: Bladepoint mobile game hit the top 3 on iOS grossing charts soon after launch in China.
- Generated continued popularity of hit games, with *Naraka: Bladepoint* reaching record-high DAUs on its three-year anniversary, and *Identity V* continuing its strong performance, hitting record-high DAUs in July and August, consecutively.
- Brought highly anticipated NetEase titles to partners' world-leading gaming platforms. Unveiled plans to bring Where Winds Meet and Marvel Rivals to consoles at PlayStation State of Play. Announced FragPunk, a 5v5 first-person hero shooter game, at the Xbox Games Showcase 2024, highlighting its innovative shooting experience. Eggy Party joined Nintendo Direct with upcoming plans for a worldwide release on Switch.
- Brought World of Warcraft back to China with players enthusiastically welcoming the unfolding return of Blizzard's game portfolio.

YOUDAO

USD million¹

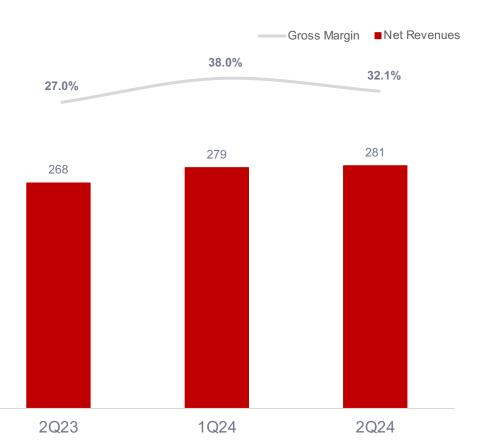


Youdao Net Revenues and Gross Margin

- Youdao achieved historic-high operating cash flow and significantly narrowed its operating loss.
- Digital content services achieved healthy revenue growth, fueled by AI-powered products.
- Al-driven subscription services have experienced six consecutive quarters of rapid sales expansion.
- Online marketing services continued to expand its user base across more industries, maintaining strong growth momentum in the second quarter.
- Smart devices continued to launch new products that received recognition from consumers.

CLOUD MUSIC

USD million¹



Cloud Music Net Revenues and Gross Margin

- Cloud Music continued to propel quality development across its music-centric ecosystem.
- Further nurtured its content ecosystem through cooperation with various music labels, support for independent artists, and enhancements to its inhouse music offering.
- Further invigorated its unique community with highquality music experiences, and fostered connections and resonance within the community.

INNOVATIVE BUSINESSES AND OTHERS

USD million¹

Innovative Businesses and Others Net Revenues and Gross Margin





NetEase Yanxuan

- Leading private-label consumer lifestyle brand in China
- Continued to strengthen its brand presence with highly popular products in focused categories
- Various product categories, such as pet products, household cleaning products and office furniture, achieved strong sales growth, securing leading positions in sales on several e-commerce platforms.



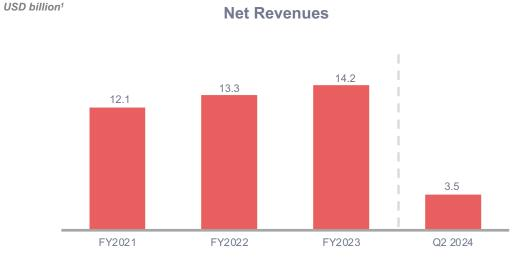
Wangyi Xinwen

 www.163.com portal and related mobile app, Wangyi Xinwen: deliver quality information such as news, sports events, technology, fashion trends and online entertainment to our users



 China's leading e-mail service provider since 1997

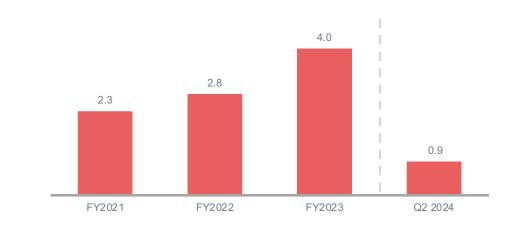
FINANCIAL HIGHLIGHTS



Operating Cash Flow



Net Income Attributable to Shareholders (GAAP)



Value Returned to Shareholders

US\$	FY2021	FY2022	FY2023	Q2 2024	
Dividend per ADS (declared)	\$1.17000	\$1.38700	\$2.56485	\$0.43500	
Total Dividends (declared) ²	\$777 m	\$906 m	\$1,649 m	\$280 m	
Share Buyback	\$1,974 m	\$1,187 m	\$687 m	\$274 m	

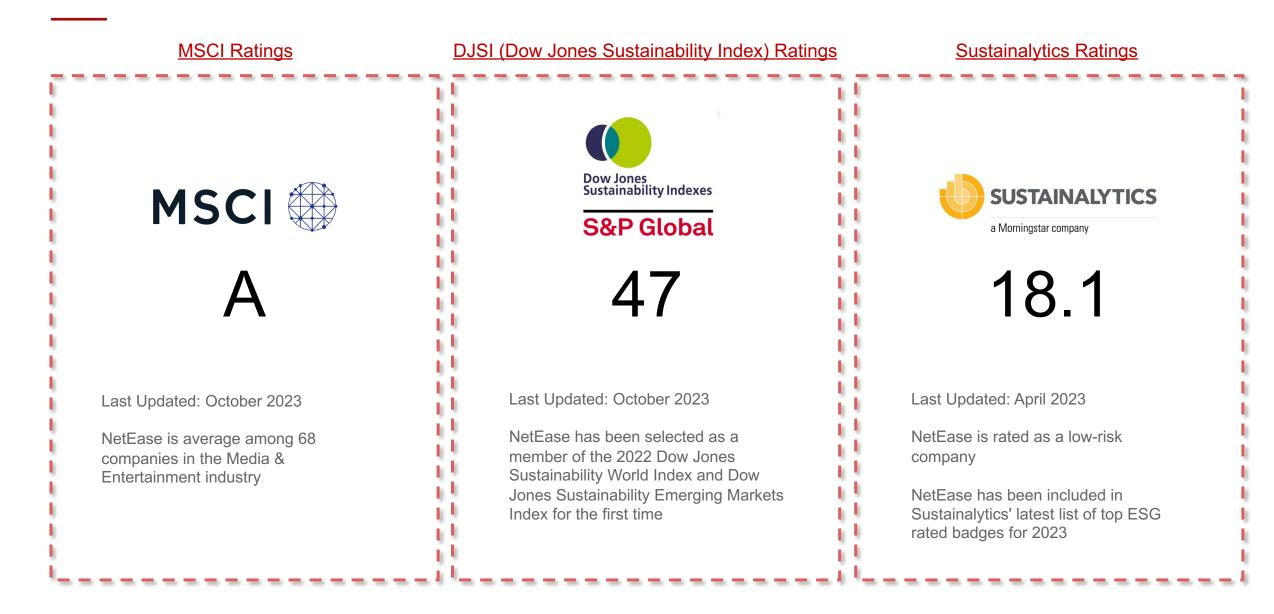
Notes:

US\$1.00 = RMB7.2672 on June 28, 2024. Same exchange rate is applied to all years for illustrative purposes 1

Total dividends (declared) equals to dividend per ADS (declared) multiplied by each quarter's corresponding weighted average number of ADS outstanding, basic 2



ESG PERFORMANCE



BALANCE SHEET SUMMARY

	2023	20	24
in millions	Dec 31, RMB	Jun 30, RMB	Jun 30, USD
In minions		(Unaudited)	(Unaudited)
ASSETS			
Current assets:			
Cash and cash equivalents	21,429	18,982	2,612
Time deposits	100,856	93,456	12,860
Other current assets	20,408	25,715	3,539
Total current assets	142,693	138,153	19,011
Property, equipment and software, net	8,075	8,092	1,114
Other non-current assets	35,157	37,098	5,104
Total assets	185,925	183,343	25,229
LIABILITIES, REDEEMABLE NONCONTROLLING INTERESTS & SHAREHOLDERS' EQUITY			
Current liabilities:			
Contract liabilities	13,362	13,616	1,874
Other current liabilities	40,480	32,312	4,446
Total current liabilities	53,842	45,928	6,320
Total liabilities	57,841	48,997	6,742
Redeemable noncontrolling interests	116	119	16
Total equity	127,968	134,226	18,470
Total liabilities, redeemable noncontrolling interests and shareholders' equity	185,925	183,343	25,229

INCOME STATEMENT SUMMARY

	2Q23	1Q24	2Q24	2Q24	QoQ	ΥοΥ
in millions except per ADS data & percentage data	RMB	RMB	RMB	USD	Change	Change
			(Unaudited)	(Unaudited)		
Total net revenues:	24,011	26,852	25,486	3,507	-5.1%	6.1%
Games and related value-added services	18,799	21,460	20,056	2,760	-6.5%	6.7%
Youdao	1,207	1,392	1,322	182	-5.0%	9.5%
Cloud Music	1,949	2,030	2,041	281	0.5%	4.7%
Innovative businesses and others	2,056	1,970	2,067	284	4.9%	0.5%
Gross profit	14,375	17,016	16,042	2,207	-5.7%	11.6%
Gross profit margin	59.9%	63.4%	62.9%	62.9%		
Operating profit	6,063	7,622	6,993	962	-8.3%	15.3%
Operating profit margin	25.2%	28.4%	27.4%	27.4%		
Net income attributable to the Company's shareholders	8,243	7,634	6,759	930	-11.5%	-18.0%
Diluted net income per ADS	¥12.69	¥11.75	¥10.42	\$1.43	-11.3%	-17.9%

THANK YOU

網易NETEASE